

#### Annamária Inzelt:

# Update on the ESF MO Forum on Indicators of Internationalisation



Member of Financial Research Corp. H-1023 Budapest, Felhévízi út 24.

ESF Forum on "Indicators of Internationalisation" 3rd Workshop, Bern, Switzerland 7-8 November 2011



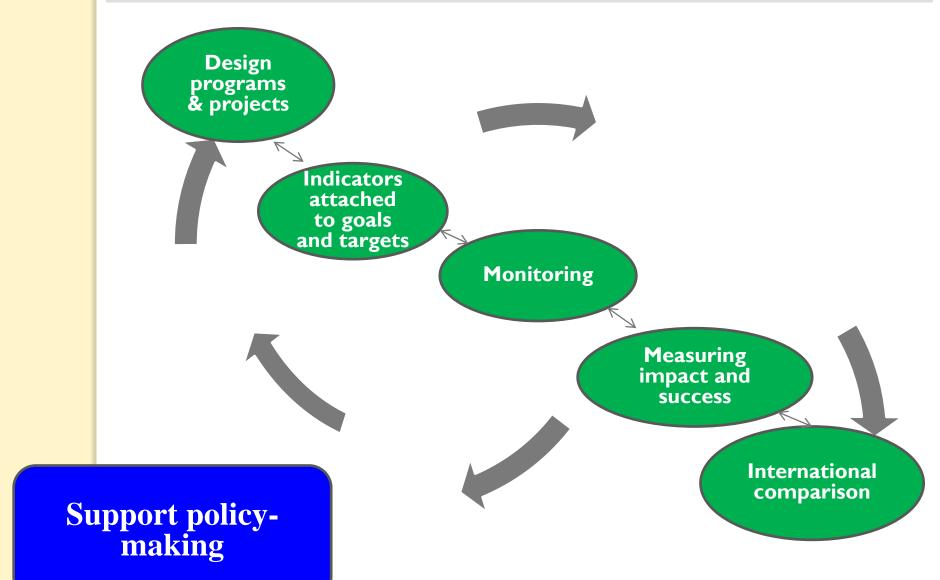
### Indicator needs for the internationalisation to ...

- Science policies that are navigating the actors
- Funding agencies that are increasingly promoting internationalisation
- Research performing organisations that are acting more and more internationally

Need much more information to understand the scale, scope and effects of existing international activities in science, its incentives and framework conditions



### Various needs of indicators in cycle of FAs work



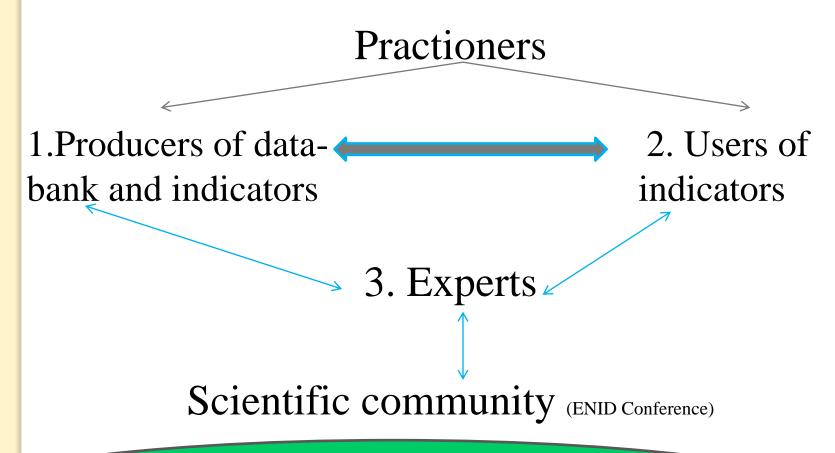


### Indicators have to respond on key questions for assessment purposes:

- Why and to what extent are we investing in international research?
- What are the main characters of internationalization processes?
- What are the expected outcomes of investing in international activities?
- How are the countries differing by their efforts and by their outcomes of internationalisation?



### Actors in indicator development



Participatory process, involving all relevant actors

It has working well in the Forum



### Paris Outcome: Designed Indicators by Dimensions & Rationales

Rationale Dimensions	es Critical mass	Complementary	Global coverage	Enlarging innovation networks
Resources flows	I.1. % (sum)budget for joint research program	I.1	I.2. % (sum) budget spending abroad	I.3.
Funding knowledge production	II.1. Nr. of international co- authored papers to total publications of researchers funded by FA (by discipline's)	II.2 Nr. of co-patents with international partners to total patents owned by RPOs funded by FA	II.1.	II.2.
Funding knowledge circulation	III. 1. % (capita) inward/ outward mobility by position			I.3. % (sum) of budget to attract foreign researcher
Funding collaboration and networking	IV.1. % of annual budget spent on large facilities Replace: Large research infrastructure	IV.1		
Governance and processes		V.1 Nr. of offices abroad	V.2. % of foreign reviewers and panellist	



#### **Exercises between Paris and Bern**

- Phase 1: Experts provided short description of indicators and a template to collect information
  - on the *availability* of data, their *sources* to selected indicators
  - *use* of the indicator by FAs and *needs* of indicators for various purposes
- Phase 2: FAs and RPOs responded on questions, *many details became clear*
- Phase 3: *Testing few selected indicators* data were readily available at most respondants
- Phase 4: Starting discussion on the unsolved problems (such as: treating multipurpose programs, breakdown by disciplines, by field of science, by economic activity)



### The Participating RPOs by Phases

Country	Full name	09-11 2010.	07 09 2011	09 – 11 2011
I. France	French National Institute for Agricultural Research, INRA	-	+	+
2. France	INSERM	-	-	+
3. Germany	Max Planck Society, MPS	+	-	-
4. Italy	Istituto Nazionale di Fisica Nucleare, INFN	-	+	+
5. Italy	CNR	?	?	?
6. Spain	Agencia Estatal Consejo Superior de Investigaciones Científicas, CSIC	+	+	+
4 Countries	Total	2	3	4



### Indicator Development for Measuring Internationalisation of Funding Agencies



#### FAs are intermediaries between

- the Government and
- the performing sector
  - Acting in a multi-layered policy environment,
  - Performing different functionalities related to research funding (determining goals and content, submission and selection, decisions, contract management, etc.), which can be more or less internationalized,
  - Performing different functionalities related to governance and processes according to a more or less propensity toward internationalisation
  - Internationalization of FAs can be assessed by looking at the different functionalities



### Type of FAs involved in investigating needs, usefulness and feasibility of indicators

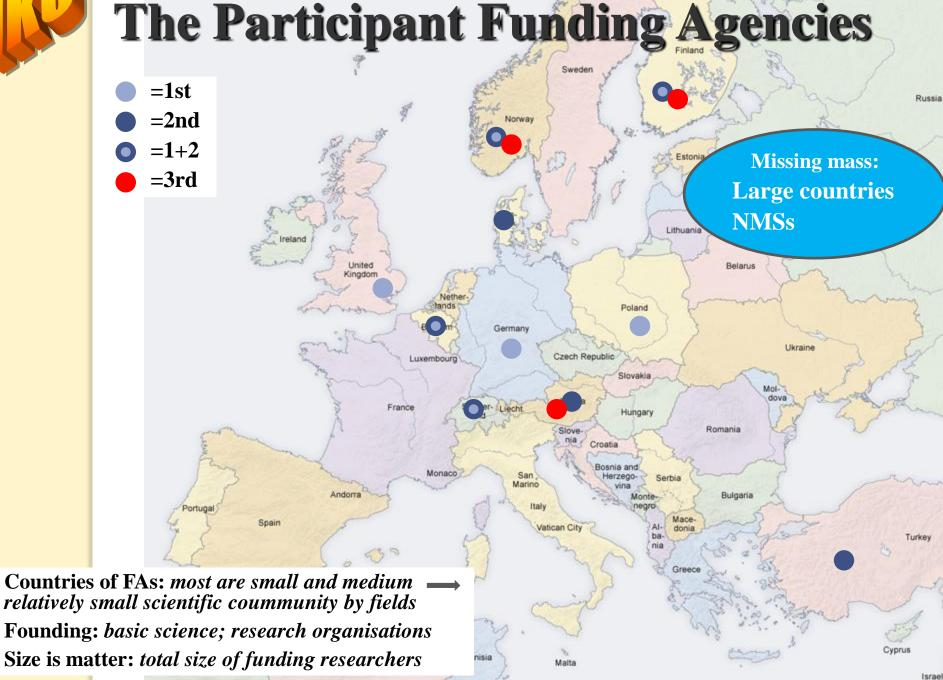
Type	ESF-type FAs	Foundation for Basic Research	Hybrid, multi-task organisations
Examples	RCN in Norway, SNSF in Switzerland, FWF in Austria, AKA in Finland, and FWO in Belgium Foundation for Polish Science, FPS	DNRF, Denmark Research Councils, RC, UK Deutsche Forschungsgemeinschaft, DFG	TUBITAK, Turkey



### The Participating Funding Agencies

Country	Agency	09-11 2010	07-08 2011	09-10 2011
1. Austria	Austrian Science Fund, FWF	-	+	+
2. Belgium	Fonds voor Wetenschappelijk Onderzoek – Vlaanderen, Research Foundation – Flanders, FWO	+	+	-
3. Denmark	Danish National Research Foundation, DEF	_	+	-
4. Finland	Academy of Finland, AFA	+	+	+
5. Germany	Deutsche Forschungsgemeinschaft, DFG	+	-	-
6. Norway	Research Council of Norway, RCN	+	+	+
7. Poland	Foundation for Polish Science, FPS	+	-	-
8. Swiss	Swiss National Science Foundation, SNSF	+	+	-
9. Turkey	The Scientific and Technological Research Council of Turkey, TUBITAK	-	+	-
10. UK	Research Councils, RC – UK	+	-	-
10 countries	Total	7	7	3







#### **Data Sources to Indicators**

Indicators	Central administrat (internal) databank	)	Central administrative file		Outside sources		Project database/ final project reports		Nation region datab	nal
Budget for Joint	FWO		AFA; DEF; R	CN						
Research Programs	FWF	2	TUBITAK	4						
Budget spending	FWF	1	TUBITAK; D	EF						
abroad				2						
Budget for attracting	FWO; FWF		TUBITAK; A	FA			DEF	1		
foreign researchers		2		2						
International co-			DEF	1	TUBI,				FWO	1
authored papers					FWF	3				
Int. co-patenting			DEF	1	TUBI	1	AFA	1		
* By disciplines	FWO; AFA;				TUBIT	AK;	AFA	1		
	FWF	3			DEF	2				
By country of	FWO; FWF	2			TUBIT					
By country of origin/destination  By position					DEF	2				
By position	FWO	1			TUBI;	DEF				
Dy position						2				
Large Facilities			RCN	1			FWO	1		
Offices abroad			AFA	1	TUBI 1					
Evaluation	RCN; FWF	2	FWF; FWO	2						



### **Availability of Data**

Indicators	Readily available		Not readily	Partly / uncertanity	Not available	Not applicable
<b>Budget for Joint Research</b>	RCN; DEF; NSF;					
Programs (JRP)	FWF; TUBI	5				
Budget spending abroad	DEF; FWF;		RCN;SNSF	AFA 1		FWO
Budget spending abroau	TUBITAK	3	WF 3			
<b>Budget for attracting foreign</b>	AFA; FWF;		DEF; SNSF			
researchers	TUBITAK	3	RCN 3			
International co-authored	DEF; AFA	2		FWF (outside	SNSF;	
papers				source) 1	FWO;RCN	
Total and a section of	DEF; AFA	2			RCN;FWF	FWO
International co-patenting					SNSF	
	DEF; FWO; AFA;			RCN 1		
By disciplines	FWF; TUBITAK;					
* Dy disciplines	SNSF	6				
. By country of	DEF; FWF; FWO;			RCN 1	AFA;	
By country of origin/destination	TUBITAK; SNSF	5			FWO	
Σ	DEF; FWO; RCN				AFA;	
By position	TUBITAK	4			SNSF	
					FWF	
I E. 224	RCN; AFA	2	TUBITAK;			FWF
Large Facilities			SNSF 2			
0.66	RCN; AFA;					FWO
Offices abroad	TUBITAK; SNSF	4				FWF
Evaluation	RCN; DEF; FWF;		AFA 1			TUBITAK
12 varuation	SNSF	4				



### **Use of Selected Indicators**

Status	Indicator	Purposes		
	International co-	1. Collaboration in international level		
All respondents	authored papers	2. Output from international collaboration,		
for similar		research activities		
purposes	Evaluation	Analysing the internationalisation of the		
		evaluation process		
Farr regnandants	International co-	Output of research activities from		
Few respondents for <i>similar</i>	patenting	international collaboration		
purposes				
	Budget for Joint	1. Extent of European integration		
All respondents	Research	2. Size of funding international mobility		
for different	or different Programs 3. Intensity of (funding) for internation			
purposes		collaboration		
		4. Mutual learning		



#### **Use of Selected Indicators cont.**

Status	Indicator	Purposes
	Budget spending abroad	1. Size of fund for international mobility
		2. Extent of cross-border funding
Majority of		3. Enrich international scope of research
respondents for		activity
different	Budget for attracting	1. Brain drain/ brain gain
purposes	foreign researchers	2. Size of funding international mobility
pui poses		3. Information on specific schemes dedicated
		to attract foreign researchers
Majority	Mobility by disciplines	Internationalization, measuring differences, supporting career development, international
interested but		experience
difficulties for using	Mobility by country of origin / of destination	Attractiveness of the country, incoming mobility
	Mobility by position	1, identifying age or career-stage related
		obstacles to mobility
Not region and	Large Facilities	1. information of the importance of these
Not using and		facilities
not interested		2. Cooperation in international science
	Offices abroad	1. Cooperation in international science
		2. Visibility



FAs (as well as RPOs) are preparing indicators that are not used by themselves but they are very important for national / European policymakers



#### **Status of Indicators**

(afternoon discussion)

Status	Description	Timing
Pilot phase	Testing with data (spot data and timeseries)	Sept-Oct 2011
Feasibility	Some clarification needs; - Breakdown - Overcome on definiton and classification problems	Nov-?
Blue sky	Further research need to develop relevant indicator to the needs	Follow up after the Fora
Leave it out	Quantitative measure has very limited meaning for users	Bern decision



Expert proposal to common set of indicators by timing of their development and application

Rationales Dimensions	Critical mass	Complementary	Global coverage	Enlarging innovation networks
Resources flows	I.1. % (sum)budget for joint research program	I.1	I.2. % (sum) budget spending abroad	I.3.
Funding knowledge production	II.1. Nr. of international co- authored papers to total publications of researchers funded by FA (by discipline's)	II.2 Nr. of co-patents with international partners to total patents owned by RPOs funded by FA	<u>П.1.</u>	II.2.
Funding knowledge circulation	III. 1. % (capita) inward/ outward mobility by position			I.3. % (sum) of budget to attract foreign researcher
Funding collaboration and networking	IV.1. % of annual budget spent on large facilities Replace: Large research infrastructure	IV.1		
Governance and processes		V.1 Nr. of offices abroad	V.2. % of foreign reviewers and panellist	

keep it – *pilot 3* <u>feasibility 3;</u> blue sky 2; leave it out 3



### Interim results and problems

- Co-operation of practitioners (FAs & RPOs) brought lot of fruits now we are much closer to useful and workable indicators
- Hopefully there will be a publication in Research Evaluation
- In present stage
  - the size of RPO sample is still too small and the country coverage is very narrow to provide robust results. We need more empirical evidences to compile a well established, relevant list of indicators.
  - Sample size and missing type of actors are also a critical issue at FAs

But the work is still worth as a pioneer study



## Thank you for your kind attention!

### www.penzugykutato.hu/hu/iku

Email: annamaria.inzelt@uni-corvinus.hu inzelt.annamaria@penzugykutato.hu